

CLARER BED STRETCHER BED



MEDICA

Our primary objective is your satisfaction. Our requirements are as exacting as we would expect as a customer.

By supporting you from defining the product and throughout its life, we guarantee *high-performance* products, and a *responsive* and *high-quality service*.

We try, with humility, to *understand* your *use*, your *constraints* and to redefine the circuit of your patients to *improve* your *working conditions* and the *efficiency* of your *organization*.

We base our relationships on *shared trust*, making it our priority to be by your side for the *long term*.

000

n

BMB

MEDICAL



UNDERSTAND YOUR USE, YOUR CONSTRAINTS

Retractable handles

Their ergonomic shape make pushing easy and comfortable. Made from ultra-strong plastic, they don't rust. Under the backrest, the patient is stretchered in the Comfort Position.

An essential component of day care & day surgery

From the surgery version to the chemotherapy version, CLAVIA replaces the bed in outpatient wards and day hospitals. Optforthe CLAVIA LSA SURGERY interchangeable surgical headrests, gutter armrests and the comfortable CLAVIA FCD trim, or the compactness and flexibility of the CLAVIA LSA.

Mobility

This very compact stretcher bed is fitted with a 5th directional wheel and diameter 150 mm double running wheels. Intuitive and easy steering requiring considerably reduced pushing efforts. No matter the weight, the chair is light and easy to handle.

Reliability

BMB

MEDICAL

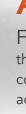
PAGE 4

Our products, submitted to the LCIE Bureau Veritas laboratory, have been CE certified. They conform to ISO 14971, EN 60601-1, EN 60601-1-2 and EN 60601-1-6 standards. They are tested and secure. <u>Find out more</u>

Ultra comfort

One button on the remote control to reach zero gravity. Immediate feeling of well-being, the Ultra Comfort position balances the body's pressure on the bed.

ΗΟΜΕ



3-position barriers

Ensuring patient safety when in the high position, they offer two low positions: the first is dedicated to transfers, the barriers completely disappear under the lying surface. The second is devoted to surgical procedures, the patient's chest is free and the surgeon is free to move around.

Stability

With its two columns, the reliability of the CLAVIA is such that it can be used in the operating theater. Tested according to standard 60601-1, its high stability is certified.

All electric

From variable height to pre-programmed positions, the chair is electrically guided by its user. Offering comfort, autonomy and safety to the patient, in addition to being easy to use for the staff, it is quickly adopted by the day care department.

BMB

MEDICAL

MOBILITY

Our chairs have been designed to make your daily life easier





We understand that your time is precious. Each second counts. That is why our chair is so easy to use. Its fifth directional wheel makes it light and intuitive. Its compactness simplifies your movements. Its double runner wheels adapt to any floor or obstacle. Its push handles, placed under the backrest for more comfort, perfectly fit the shape of your hands. Improving your working conditions is one of our priorities.


Guaranteeing the safety of your patients



BMB MEDICAL

RELIABILITY

High-quality components, Long-term use, A reduced environmental footprint











The CLAVIA LSA SURGERY has been designed for day surgery taking into account the surgeon's comfort. In the surgery position, the guards completely free the backrest, enabling the surgeon to operate as close as possible to the patient. They are placed at the correct height to avoid interference during endoscopy. The push bars retract to leave the field free for the surgeon. The foot pedal is used to adjust the height of the chair, even when in sterile clothing. The magnetic cushions and headrests are interchangeable depending on the type of procedure.

Our environmental awareness has led us towards an eco-friendly design.

BMB MEDICAL is concerned about the ecological impact of its products at each stage of their life cycle.

This commitment is reflected in actions on packaging, the "4R" policy (Reduce, Replace, Recycle, Rethink) and in our efforts on materials. Our products are designed and approved in accordance with standard IEC60601-1-9 that defines the requirements for eco-friendly design.

BMB

MEDICAL

Our products are tested with constraints that are significantly higher than those it will be subjected to in daily use: 533 kg on the backrest, 924 kg on the lying surface, etc. Our columns are maintenance-free. Our sleeping surfaces are made from an extremely resistant and rot-proof material. Our corner protections are resistant to shocks and aging. Choosing BMB MEDICAL is a guarantee of quality all while offering significant savings on your maintenance budget.

FOCUS ON DAY SURGERY





BMB

MEDICAL

DAY HOSPITAL

Choose relaxation, choose CLAVIA





More compact, but as comfortable as a bed, the fully electric CLAVIA FCD chair offers rest and relaxation to the patient. Independent thanks to its remote control, the patient can use pre-programmed positions to settle down before and during their treatment. By distributing body pressure evenly over the mattress, the Ultra Comfort position provides immediate well-being. The footrest can be adjusted to limit cramps. The 360° multi-directional armrest conforms to the shape of the arm, follows the inclination of the backrest and is height-adjustable. It is replaced by guards for the FSP version.

CLAVIA LSA LSA KIDS CLAVIA FCD CLAVIA FSP

CONTENTS

BMB



BMB **MEDICA**

PAGE II

Compact, it replaces a bed by optimizing space

Ultra Comfort Position, it reduces patient stress

Mobile, it is equipped with a 5th directional wheel and push bars under the backrest

Stable, it ensures patient safety

STRETCHER BED CLAUIA LSA SURGER

BMB

HOME

CLAVIA LSA SURGERY fits perfectly into the fast-track patient circuit, or directly into the day surgery unit.

From installation to the moment they leave the room, the patient no longer needs to be transferred. The procedure is performed directly on the chair.

Its remarkable mobility ensures good conditions of use for nursing staff.

CLAVIA LSA SURGERY is intended for ophthalmology, stomatology, ENT, hand surgery, colonoscopy, gastroscopy, etc.

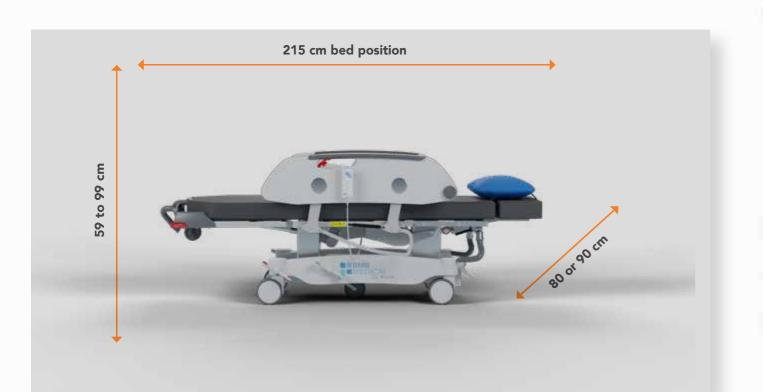


CLAVIA LSA SURGERY

CLAUIA LSA SURGERY DIMENSIONS

1.5	LENGTH	WIDTH	HEIGHT
OVERALL	155 cm chair position 213 cm bed position	80 or 90 cm	59 to 99 cm
MATTRESS BASE	65 x 200 cm, 75 x 200 cm		





NON-CONTRACTUAL PHOTOS - PRODUCTS FITTED WITH ACCESSORIES

BMB

MEDICAL

PAGE 14

CLAVIA LSA SURGERY fits perfectly into the patient circuit in fast-track or directly in the surgery unit.

Combining comfort, ergonomics and aesthetics, our products are designed to accommodate and meet the needs of patients and caregivers.

Stretcher bed for day surgery

- 3-sectional mattress base : 65 x 200 cm, 75 x 200 cm •
- Removable mattress made of high resilience foam (35 kg/m3), thickness 10 cm
- Removable cover of PVC coated Jersey, colour: slate grey
- Electrically assisted height adjustment on 2 LINAK columns : 59 99 cm ٠
- Electrically (LINAK) assisted Trendelenburg (15°) / Reverse Trendelenburg (6°) •
- Electrically (LINAK) assisted backrest, manual release •
- Electrically (LINAK) assisted leg rest 0 60° •
- •
- Heavy duty design. Steel frame with powder coating
- ABS bonnet •
- •
- Drop-down laminated side guards. Length 110 x Height 27cm above mattress •
- •
- Bumpers on 2 corners at foot end fitted with holder for accessories •
- 2 holders on siderails for IV pole
- Technical rails on backrest at both sides
- Foldable push bars below backrest
- Battery
- 6 programmed positions : Welcome, Relax, Reverse Trend, Secured Trendeleburg position, CPR





2 section backrest with a removable head section to fasten a surgery head rest for ophthalmology,

stomatology and ENT.

CLAVIA LSA SURGERY

 $2\ \text{section}\ \text{backrest}\ \text{with}\ \text{a}\ \text{removable}\ \text{head}\ \text{section}\ \text{to}\ \text{fasten}\ \text{a}\ \text{surgery}\ \text{head}\ \text{rest}\ \text{for}\ \text{ophthalmology},\ \text{stomatology}\ \text{and}\ \text{ENT}$ Digital actuators allowing 6 programmed positions: Welcome, Relax, Reverse Trend, Secured Trendelenburg position, CPR

Double running wheels with central braking system Ø 150 mm including 5th directional wheel

3 positions side rails. High security position. Lox position for easy access. Surgery position (ENT, Stomatology, Hand surgery, colonoscopy)



ACCESSORIES



CLORA



Comfort pillow (blue) ACC-CTB



Without the standard headrest (depreciation) CLOST



Removable IV pole, 2-stage, 2 hooks TSR2



Holder for oxygen cylinder (incompatble with the option CLOEC) CLOSO2



Cable reel (incompatible with the option CLOSO2) CLOEC



Articulated removable surgery head rest for ophthalmology + hollow cushion LCA-OPH Additional hollow cushion LCA-CC


Attachment hooks for bags on both

sides below the patient surface

PSÜ

MEDICAL

BMB



Articulated removable surgery head rest for stomatology + flat cushion LCA-PLA Additional flat cushion LCA-CP



CLAVIA side rails cushion/armrest, removable and right/left reversible (single) CLOCB





Removable surgery head rest for stomatology and ENT LCA-STO



Head rest support. Fixation on technical rails LCA-SUP

REFERENCE		
CLORA	Anti-static system	
ACC-CTB	Comfort pillow (blue)	
CLOST	Without the standard hea	
TSR2	Removable IV pole, 2-stag	
CLOSO2	Holder for oxygen cylinde	
CLOEC	Cable reel (incompatible v	
CROBPP	Foldable push bars foot-e	
LCA-OPH	Articulated removable sur + hollow cushion	
LCA-PLA	Articulated removable sur	
LCA-STO	Removable surgery head	
LCA-CC	Additional hollow cushior	
LCA-CP	Additional flat cushion fo	
LCA-SUP	Head rest support. Fixatio	
CLORD	Width of the backrest 60 o Equipped with DIN rails	
FSC	Holder for operating field	
LSA PROTEC	Mattress protection at foc	
PSU	Attachment hooks for bag	
EQUI	Equipotential connection	
CLOHVP	Foot pedal control for v control)	
CLOSPR-G	Support for meal tray on the	
CLOSPR-D	Tablet holder on the right si	



e.

HOME



Width of the backrest 60 cm for CLAVIA LSA CHIR 70 only. Equipped with DIN rails CLORD

PAGE 16

DESCRIPTION

- adrest (depreciation)
- ge, 2 hooks
- er (incompatble with the option CLOEC)
- with the option CLOSO2)
- end
- irgery head rest for ophthalmology
- irgery head rest for stomatology + flat cushion
- rest for stomatology and ENT
- on for articulated removable surgery headrest
- or articulated removable surgery headrest
- on on technical rails
- cm for CLAVIA LSA CHIR 70 only.
- d, with connection for oxygen
- ot end
- gs on both sides below the patient surface
- variable height (in addition of the wired remote
- e left side of the patient (compatible with CLOSPR-D)
- side of the patient (compatible with the CLOSPR-G)

STRETCHER BED CLAUIA LSA

Ultra Comfort Position, reduces patient stress

Mobile, it is equipped with a 5th directional wheel and push bars under the backrest

Compact, it replaces a bed by optimizing space

Intuitive with 6 pre-programmed positions

Stable it ensures patient safety

All its movements are electric.

Comfortable and easy to handle, it can replace a bed in an outpatient department by optimizing space.

Equipped with 6 pre-programmed positions, it is quick and intuitive to use.

use.

The CLAVIA LSA is suitable for patient management in day surgery departments.

A wide range of accessories are available to adapt it to any type of

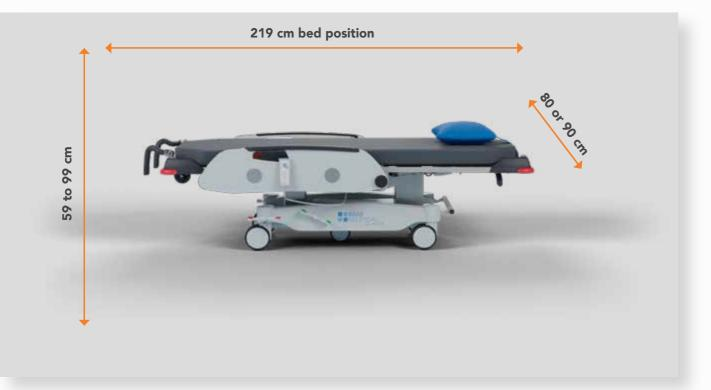
PAGE 19

CLAUIA LSA

CLAUIA LSA DIMENSIONS

1.5	LENGTH	WIDTH	HEIGHT
OVERALL	155 cm chair position 219 cm bed position	80, 90 cm	59 to 99 cm
MATTRESS BASE	65 x 200 cm or 75 x 200 cm		

SAFE WORKING LOAD: 250 kg



NON-CONTRACTUAL PHOTOS - PRODUCTS FITTED WITH ACCESSORIES

The CLAVIA LSA is suitable for patient management in outpatient departments.

Combining comfort, ergonomics and aesthetics, our products are designed to meet the needs of patients and caregivers.

Stretcher bed for day care

- 3-sectional mattress base : 65 x 200 cm, 75 x 200 cm
- Removable mattress made of high resilience foam (35 kg/m3), thickness 10 cm
- Removable cover of PVC coated Jersey, colour: slate grey •
- Electrically assisted height adjustment on 2 LINAK columns : 59 99 cm •
- Electrically (LINAK) assisted Trendelenburg (15°) / Reverse Trendelenburg (6°) •
- Electrically (LINAK) assisted backrest, manual release •
- Electrically (LINAK) assisted leg rest 0 60° •
- Trendelenburg position, CPR
- Machine-welded steel frame, epoxy coated
- Frame protection cover •
- Double running wheels with central braking system Ø 150 mm including 5th directional wheel •
- Drop-down laminated side guards. Length 110 x Height 27cm above mattress •
- 3 positions side rails. High security position. Lox position for easy access. Surgery position • (ENT, Stomatology, Hand surgery, colonoscopy)
- Bumpers on all 4 corners fitted with holder for accessories •
- 2 holders on siderails for IV pole •
- Foldable push bars below backrest •

Foldable push bars below backrest

Battery •

6 programmed positions : Welcome, Relax, Reverse Trend, Secured Trendelenburg position, CPR





BMB

MEDICAL



Digital actuators allowing 6 programmed positions: Welcome, Relax, Reverse Trend, Secured

ACCESSORIES



Anti-static system CLORA



Comfort pillow (blue) ACC-CTB



Removable IV pole, 2-stage, 2 hooks TSR2



Holder for oxygen cylinder (incompatble with the option CLOEC) CLOSO2



Cable reel (incompatible with the option CLOSO2) CLOEC



Foldable push bars head-end and foot-end CROBPT CROBPP



Mattress protection at foot end LSA PROTEC

BMB

MEDICAL



High Comfort mattress, high quality foam (35kg/m3), 3 cm thick viscoelastic layer (total height : 13cm) MMM

CLAVIA LSA



Paper roll dispenser at the head-end (incompatible with BPSRB) CROSP



Attachment hooks for bags on both sides below the patient surface PSU



CLAVIA side rails cushion/armrest, removable and right/left reversible (single) CLOCB

REFERENCE		
CLORA	Anti-static system	
ACC-CTB	Comfort pillow (blue)	
TSR2	Removable IV pole, 2-sta	
CLOSO2	Holder for oxygen cylinde	
CLOEC	Cable reel (incompatible	
CROBPT	Foldable push bars head	
CROBPP	Foldable push bars foot-	
LSA PROTEC	Mattress protection at fo	
МММ	High Comfort mattress, h layer (total height : 13 cm	
CROSP	Paper roll dispenser at th	
PSU	Attachment hooks for ba	
EQUI	Equipotential connection	
CLOCB	CLAVIA side rails cushi (single)	
CLOSPR-G	Support for meal tray on the	
CLOSPR-D	Tablet holder on the right s	



ΗΟΜΕ

DESCRIPTION

age, 2 hooks

der (incompatble with the option CLOEC)

e with the option CLOSO2)

l-end

-end

oot end

high quality foam (35kg/m3), 3 cm thick viscoelastic n)

ne head-end

ags on both sides below the patient surface

n

ion/armrest, removable and right/left reversible


ne left side of the patient (compatible with CLOSPR-D)

side of the patient (compatible with the CLOSPR-G)

MEDICAL



PAGE 23



AVIA LSA KIDS PEDIATRIC STRETCHER BED

CLAVIA KIDS is a specific pediatric stretcher bed for day care.

CLAVIA KIDS complies, with its specific side rails and pediatric kit at head-end, with the requirements from April, 26th, 2010 of the French Medical Safety Angency ANSM with regard to children under 146 cm.

Fully electric, CLAVIA KIDS enables everyday medical staff using. It permits space optimization by replacing medical bed in day care units.

Very comfortable and with a playful design, CLAVIA KIDS will bring psychological comfort to children.

REFERENCE	
CLOBP	Polyc stand
CLOKT	Pedia CLOk
CLOKP	Pre-e cm)
CLOKCL	Latera
CLOKCT	Head



Polycarbonate pediatric side rails (instead of the standard side rails) CLOBP





DESCRIPTION

- arbonate pediatric side rails (instead of the dard side rails)
- atric kit head-end (only available for width 65 cm) -KP included
- equipment for pediatric kit (only available in width 65

ral protection cushion for pediatric side rails

protection cushion (CLOKCL obligatory)



Pediatric kit head-end CLOKT



Lateral protection cushior for pediatric side rails and Head protection cushion CLOKCL & CLOKCT



Comfortable, it has an ultra comfort position and a bed position

Compact, it replaces a bed by optimizing space

Stable it ensures patient safety





Comfortable, it allows patient management during a lengthy care procedure.

Equipped with 6 pre-programmed positions, it is quick and intuitive to use.



PAGE 28

HOME

CLAUIA FCD CHEMOTHERAPY CHAIR

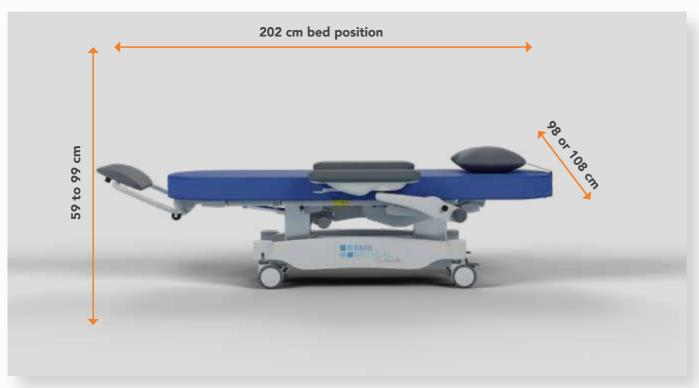
CLAVIA FCD is a chemotherapy / dialysis chair with electric movements.

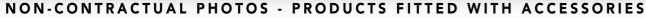
FCD CLAUIA

CLAVIA FCD DIMENSIONS

1.5	LENGTH	WIDTH	HEIGHT
OVERALL	145 cm chair position 202 cm bed position	98 or 108 cm	59 to 99 cm
MATTRESS BASE	65 x 200 cm or 75 x 200 cm		

SAFE WORKING LOAD: 250 kg



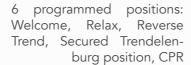


CLAVIA FCD is a Chemotherapy & Dialysis treatment stretcher bed with electric movements.


Combining comfort, ergonomics and aesthetics, our products are designed to accommodate and meet the needs of patients and caregivers.

CLAVIA FCD Chemotherapy & Dialysis treatment stretcher bed with electric movements 3-sectional mattress base : 65 x 200 cm or 75 x 200 cm Fixed mattress made of high resilience foam (35 kg/m3), width. 10 cm •

- PVC coated Jersey •
- Adjustable headrest
- Electrically assisted height adjustment on 2 LINAK columns : 59 99 cm
- Electrically (LINAK) assisted Trendelenburg (15°)/ Reverse Trendelenburg (6°)
- Electrically (LINAK) assisted backrest, manual release •
- Electrically (LINAK) assisted leg rest 0 60° •
- Trendelenburg position, CPR
- Machine-welded steel frame, epoxy coated
- Frame protection cover •
- 4 lockable castors Ø 125 mm
- in all directions. Retractable behind the backrest for lateral transfer of the patient
- 2 holders on siderails for IV pole













BMB

MEDICA



Digital actuators allowing 6 programmed positions: Welcome, Relax, Reverse Trend, Secured

• Anatomic shaped armrest following the backrest inclination. Adjustable in height (2 positions) and

ACCESSORIES



Anti-static system CLORĂ



Castors Ø 125 mm with central brake CLORS1



Double running castors Ø 150 mm with central brake CLORS2



Removable IV pole, 2-stage, 2 hooks TSR2



Fixed push bars head-end CLOBPT



Cable reel with remote holder CLOEC



Paper roll dispenser at the head-end CLOSR



Adjustable electric footrest CLORPE



High Comfort mattress CLGMGC



Fixed I-Pad support with antitheft device SUPTAB

Anti-static system
Castors Ø 125 mm with c
Double running castors Ø
5th wheel
Battery (50 cycles)
Removable IV pole, 2-stag
Fixed push bars head-end
Cable reel with remote he
Paper roll dispenser at the
Adjustable electric footre
Removable Crystal protec
Removable Crystal protec
High Comfort mattress, viscoelastic layer (total he
Fixed I-Pad support with
Attachment hooks for bag
Equipotential connection
Meal tray : 42 x 32 cm (CL
Support for meal tray on the



CLOSPR-D

Attachment hooks for bags on both sides below the patient surfacePSU



Removable Crystal protection for leg rest / Removable Crystal protection for footrest PROTEC RJ and or RP

PAGE 32

HOME

÷.

DESCRIPTION

central brake

ð 150 mm with central brake

age, 2 hooks

d

older

ne head-end

est

ection for leg rest

ection for footrest

high quality foam (35 kg/m3) + 3 cm thick eight : 13 cm)

antitheft device

ags on both sides below the patient surface

LOSPR obligatory)

Support for meal tray on the left side of the patient (compatible with CLOSPR-D)

Tablet holder on the right side of the patient (compatible with the CLOSPR-G)



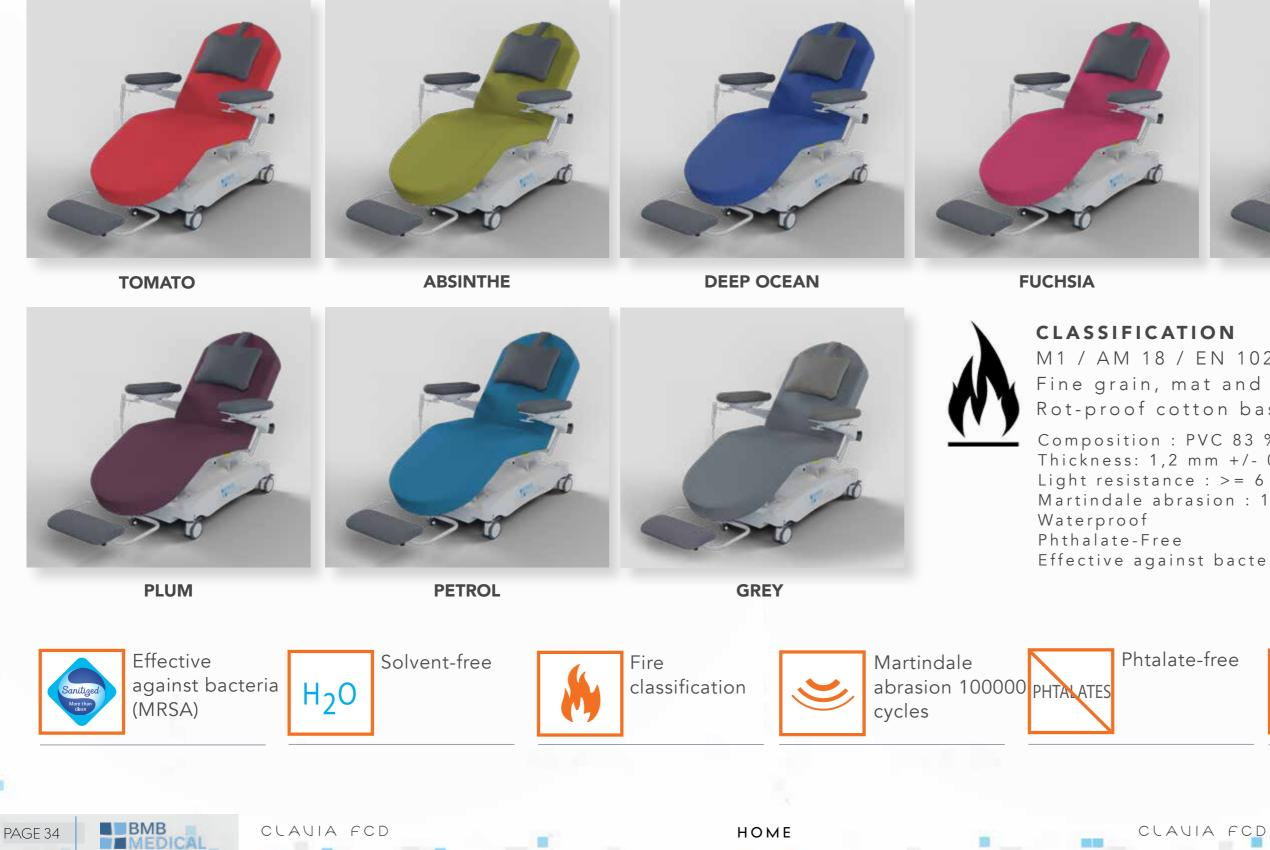
BMB

MEDICAL





COLOR CHART URBAN TEXTILE M1 CLAVIA FCD







PANSY

M1 / AM 18 / EN 1021.1-2-3. Fine grain, mat and gentle to the touch. Rot-proof cotton base. Composition : PVC 83 % / Coton 17 % Thickness: 1,2 mm +/- 0,1 mm Martindale abrasion : 100 000 cycles Effective against bacteria (MRSA) Phtalate-free Waterproof CLAVIA FCD PAGE 35

CLAUIA FSP MULTIPURPOSE CARE CHAIR

Comfortable, it has an ultra comfort position and a bed position

Compact, it replaces a bed by optimizing space

Stable it ensures patient safety



Comfortable and easy to handle, it is intended for care services or outpatient examinations.

Lightweight, it simplifies patient transfer.

use.





PAGE 36

BMB

HOME

CLAVIA FSP is a versatile treatment chair with electric movements.

Equipped with 6 pre-programmed positions, it is quick and intuitive to

FSP CLAUIA

CLAUIA FSP DIMENSIONS

1.5	LENGTH	WIDTH	HEIGHT
OVERALL	145 cm chair position 208 cm bed position	80 or 90 cm	59 to 99 cm
MATTRESS BASE	65 x 200 cm or 75 x 200 cm		

SAFE WORKING LOAD: 250 kg



NON-CONTRACTUAL PHOTOS - PRODUCTS FITTED WITH ACCESSORIES

BMB

MEDICA

PAGE 38

CLAVIA FSP is a multi purpose electric care chair.

Combining comfort, ergonomics and aesthetics, our products are designed to accommodate and meet the needs of patients and caregivers.

Adjustable headrest



Drop-down laminated side guards

CLAVIA FSP Multipurpose stretcher bed

- 3-sectional mattress base : 65 x 200 cm or 75 x 200 cm
- Fixed mattress made of high resilience foam (35 kg/m3), width. 10 cm •
- PVC coated Jersey •
- Adjustable headrest •
- Electrically assisted height adjustment on 2 LINAK columns : 55 99 cm •
- •
- Electrically (LINAK) assisted backrest, manual release •
- Electrically (LINAK) assisted leg rest 0 60°
- Trendelenburg position, CPR
- Push bars
- Machine-welded steel frame, epoxy coated •
- Frame protection cover
- Castors with central braking system Ø 125 mm, including 2 directional ones
- Drop-down laminated side guards. Length 110 x Height 27cm above mattress •
- 2 holders on siderails for IV pole •
- Battery •

6 programmed positions: Welcome, Relax, Reverse Trend, Secured Trendelenburg position, CPR







Electrically (LINAK) assisted Trendelenburg (15°) / Reverse Trendelenburg (6°)

Digital actuators allowing 6 programmed positions: Welcome, Relax, Reverse Trend, Secured



ACCESSORIES



CLORA



Double running castors Ø 150 mm with central brake CLO150



5th wheel CLO5E



Removable IV pole, 2-stage, 2 hooks TSR2



Cable reel with remote holder CLOEC



Paper roll dispenser at the head-end CLOSR



Adjustable electric footrest CLORPE

BMB

MEDICAL

PAGE 40



Removable Crystal protection for leg rest / Removable Crystal protection for footrest PROTEC RJ and or RP

CLAVIA FSP



High Comfort mattress CLGMGC



Attachment hooks for bags on both sides below the patient surface PSU



CLAVIA side rails cushion/armrest, removable and right/left reversible (single) CLOCB

REFERENCE		
CLORA	Anti-static system	
CLO150	Double running castors Ø	
CLO5E	5th wheel	
TSR2	Removable IV pole, 2-stag	
CLOEC	Cable reel with remote ho	
CLOSR	Paper roll dispenser at the	
CLORPE	Adjustable electric footres	
PROTEC RJ	Removable Crystal protec	
PROTEC RP	Removable Crystal protec	
CLGMGC	High Comfort mattress, hi cm thick viscoelastic layer	
PSU	Attachment hooks for bag	
EQUI	Equipotential connection	
CLOCB	CLAVIA side rails cushi (single)	
CLOSPR-G	Support for meal tray on the	
CLOSPR-D	Tablet holder on the right s	



ΗΟΜΕ

CLAVIA FSP

DESCRIPTION

ð 150 mm with central brake

age, 2 hooks

older

ne head-end

est

ection for leg rest

ction for footrest

nigh quality foam (35 kg/m3) + 3 r (total height : 13 cm)

ags on both sides below the patient surface

٦

ion/armrest, removable and right/left reversible

ne left side of the patient (compatible with CLOSPR-D)

Tablet holder on the right side of the patient (compatible with the CLOSPR-G)

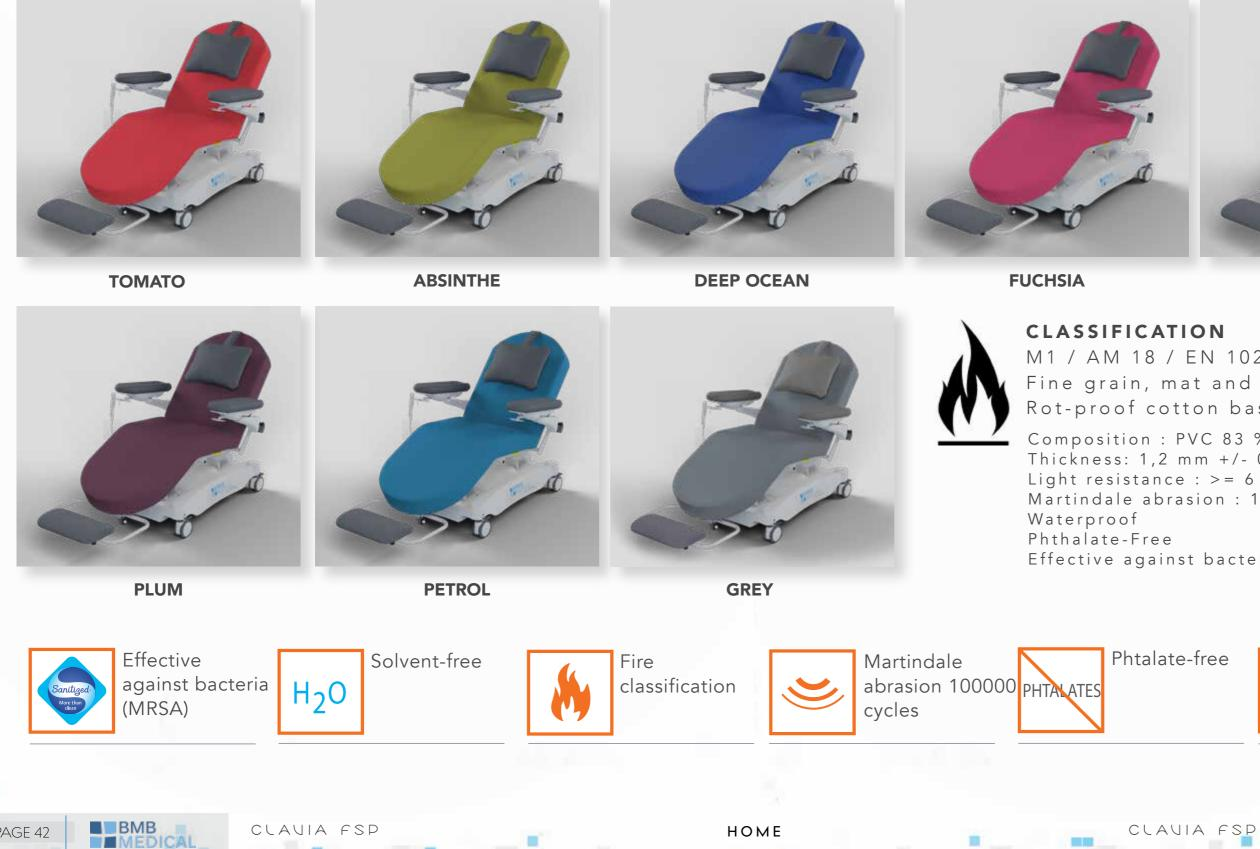
BMB

MEDICAL

PAGE 41



COLOR CHART URBAN TEXTILE M1 CLAVIA FSP



номе

CLAVIA FSP

PAGE 42





PANSY

M1 / AM 18 / EN 1021.1-2-3. Fine grain, mat and gentle to the touch. Rot-proof cotton base. Composition : PVC 83 % / Coton 17 % Thickness: 1,2 mm +/- 0,1 mm Martindale abrasion : 100 000 cycles Effective against bacteria (MRSA) Phtalate-free Waterproof CLAVIA FSP PAGE 43



Tél : +33 (0)4 74 08 71 71 Fax : +33 (0)4 74 08 71 72 info@bmb-medical.com

100 Av. du Formans - CS 11001 01604 TREVOUX Cedex FRANCE

www.bmb-medical.com